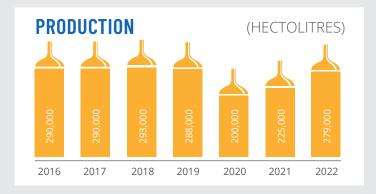
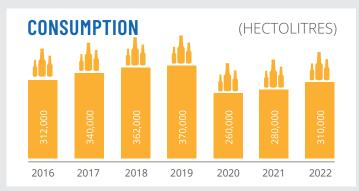
## KEY FIGURES 2022 LUXEMBOURG









ONSUMPTION
ON-TRADE VS OFF-TRADE
40% 60%

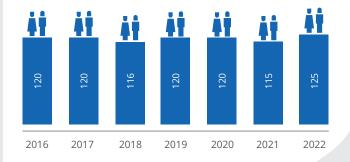




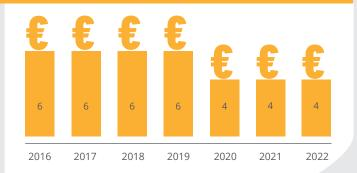
CONSUMPTION PER CAPITA

**50** LITRES / YEAR





**DIRECT EMPLOYMENT** 



## EXCISE DUTY REVENUE (MILLION € )

**EXPORTS** (HECTOLITRES) INTRA EU + EXTRA EU = **IMPORTS** (HECTOLITRES) 2016 2017 2018 2020 2022 2019 2021

